

# 22-23 Climate Survey for Campus-based Staff

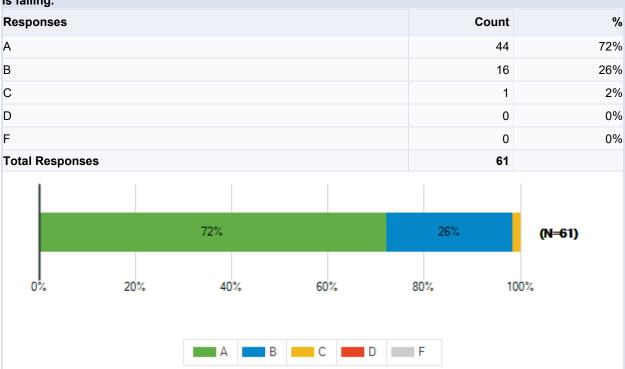
**Survey Results** 

### **Arredondo Elementary**

Lamar Consolidated ISD February 1 - 22, 2023



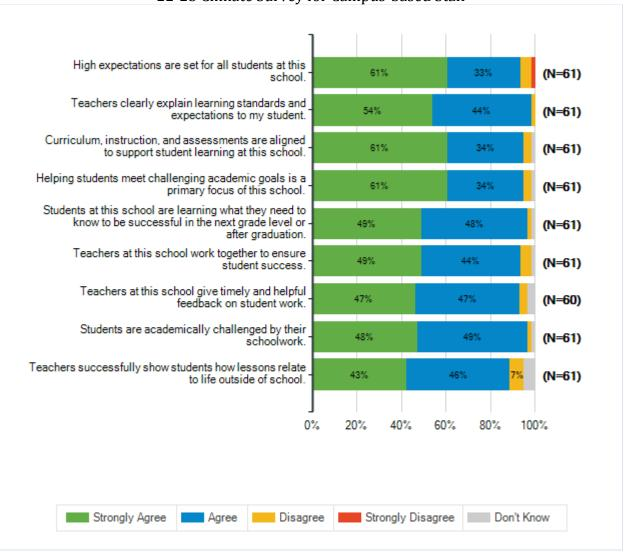
Students receive grades of A, B, C, D or F to report the quality of their work. What grade would you give the overall quality of the education at your school? On this scale, A represents outstanding, C is average and F is failing.



#### How strongly do you agree or disagree with each of the following statements?

Below are statements about the quality of education your students receive at this school. As you respond, please think about your experiences this school year.

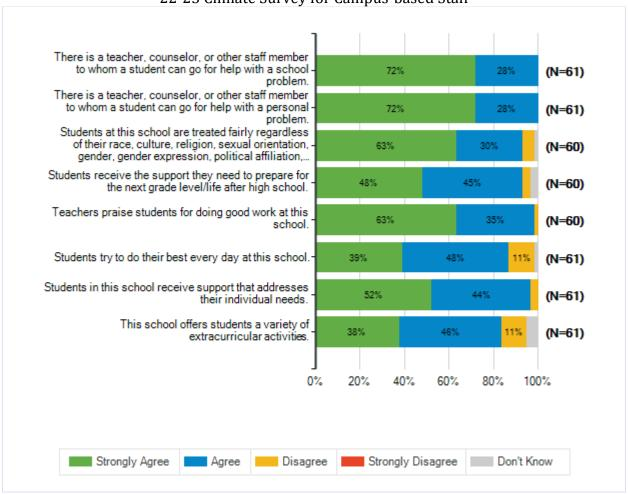
		Strongly Agree	Agree	Disagree	Strongly Disagree	Don't Know	Total Responses
	High expectations are set for	37	20	3	1	0	
(a)	all students at this school.	61%	33%	5%	2%	0%	61
	Teachers clearly explain	33	27	1	0	0	
(b)	learning standards and expectations to my student.	54%	44%	2%	0%	0%	61
	Curriculum, instruction, and assessments are aligned to	37	21	2	0	1	
(c)	support student learning at this school.	61%	34%	3%	0%	2%	61
	Helping students meet	37	21	2	0	1	
(d)	challenging academic goals is a primary focus of this school.	61%	34%	3%	0%	2%	61
	Students at this school are learning what they need to	30	29	1	0	1	
(e)	know to be successful in the next grade level or after graduation.	49%	48%	2%	0%	2%	61
	Teachers at this school work	30	27	3	0	1	
(f)	together to ensure student success.	49%	44%	5%	0%	2%	61
	Teachers at this school give	28	28	2	0	2	
(g)	timely and helpful feedback on student work.	47%	47%	3%	0%	3%	60
	Students are academically	29	30	1	0	1	
(h)	challenged by their schoolwork.	48%	49%	2%	0%	2%	61
	Teachers successfully show	26	28	4	0	3	
(i)	students how lessons relate to life outside of school.	43%	46%	7%	0%	5%	61



#### How strongly do you agree or disagree with each of the following statements?

Below are statements about the support students receive at school. As you respond, please think about your experiences this school year.

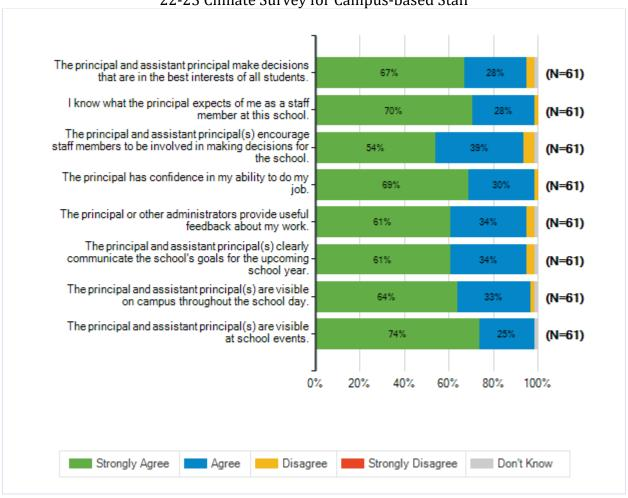
you	ır experiences this school ye	ar.					
		Strongly Agree	Agree	Disagree	Strongly Disagree	Don't Know	Total Responses
	There is a teacher, counselor, or other staff member to	44	17	0	0	0	
(a)	whom a student can go for help with a school problem.	72%	28%	0%	0%	0%	61
	There is a teacher, counselor, or other staff member to	44	17	0	0	0	
(b)	whom a student can go for help with a personal problem.	72%	28%	0%	0%	0%	61
	Students at this school are treated fairly regardless of their race, culture, religion,	38	18	3	0	1	
(c)	sexual orientation, gender, gender expression, political affiliation, physical appearance or ability.	63%	30%	5%	0%	2%	60
	d) Students receive the support they need to prepare for the next grade level/life after high school.	29	27	2	0	2	
(d)		48%	45%	3%	0%	3%	60
	Teachers praise students for	38	21	1	0	0	
(e)	doing good work at this school.	63%	35%	2%	0%	0%	60
	Students try to do their best	24	29	7	0	1	
(f)	every day at this school.	39%	48%	11%	0%	2%	61
	Students in this school	32	27	2	0	0	
(g)	receive support that addresses their individual needs.	52%	44%	3%	0%	0%	61
	This school offers students a	23	28	7	0	3	
(h)	variety of extracurricular activities.	38%	46%	11%	0%	5%	61

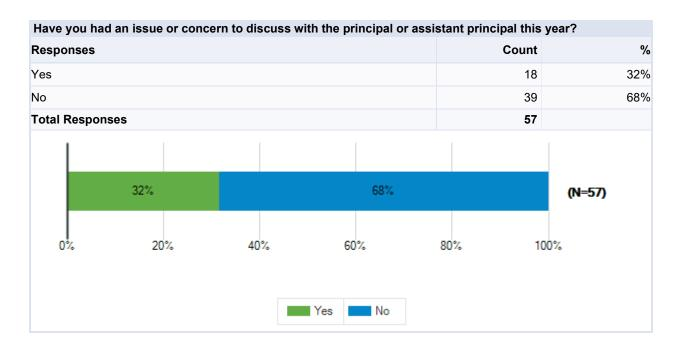


#### How strongly do you agree or disagree with each of the following statements?

Below are statements related to your school's leadership. As you respond, please think about your experiences this school year.

exp	periences this school year.						
		Strongly Agree	Agree	Disagree	Strongly Disagree	Don't Know	Total Responses
	The principal and assistant principal make decisions that	41	17	2	0	1	
(a)	are in the best interests of all students.	67%	28%	3%	0%	2%	61
	I know what the principal	43	17	1	0	0	
(b)	expects of me as a staff member at this school.	70%	28%	2%	0%	0%	61
, ,	The principal and assistant principal(s) encourage staff members to be involved in making decisions for the school.	33	24	3	0	1	
(c)		54%	39%	5%	0%	2%	61
	d) The principal has confidence in my ability to do my job.	42	18	1	0	0	
(d)		69%	30%	2%	0%	0%	61
	The principal or other	37	21	2	0	1	
(e)	administrators provide useful feedback about my work.	61%	34%	3%	0%	2%	61
	The principal and assistant principal(s) clearly	37	21	2	0	1	
(†)	communicate the school's goals for the upcoming school year.	61%	34%	3%	0%	2%	61
	The principal and assistant principal(s) are visible on	39	20	1	0	1	
(g)	campus throughout the school day.	64%	33%	2%	0%	2%	61
	The principal and assistant	45	15	0	0	1	
(h)	principal(s) are visible at school events.	74%	25%	0%	0%	2%	61





		Strongly Agree	Agree	Disagree	Strongly Disagree	Don't Know	Total Responses
	ho or sho was available to	9	8	0	1	0	
a)	he or she was available to talk to you.	50%	44%	0%	6%	0%	18
	he or she was courteous	9	8	0	0	1	
b)	and listened to your concerns.	50%	44%	0%	0%	6%	18
	he or she responded to	8	9	0	0	1	
c)	your concerns in a professional manner.	44%	50%	0%	0%	6%	18
	he or the received vour	8	6	2	0	2	
d)	he or she resolved your concerns.	44%	33%	11%	0%	11%	18
						· ·	,
	he or she wa	as available t	to talk to you	50%	4	4% 6% (	N=18)
	he or she was court	leous and list	concerns.	50%	4	4% 6% (	N=18)
	he or she respon		concerns in a conal manner.	44%	50	% 6% (	N=18)
	he or sh	e resolved yo	our concerns	44%	33%	11% 11% (	N=18)
					T		
			0%	20%	40% 60%	80% 100%	

#### How strongly do you agree or disagree with each of the following statements? Below are statements related to family engagement. As you respond, please think about your experiences this school year. **Strongly** Strongly Total Agree Disagree **Don't Know** Disagree **Agree** Responses 25 2 28 1 4 I regularly communicate with (a) parents about their child's 60 42% 47% 3% 2% 7% academic achievements. 2 19 35 0 5 Parents support me when (b) addressing an academic 61 31% 3% 0% 8% 57% problem with their child. 15 39 2 2 3 Parents support me when (c) addressing a behavior 61 25% 64% 3% 3% 5% problem with their child. 27 27 0 4 Parent input about student (d) learning needs is respected 61 44% 0% 7% 44% 5% and valued at this school. 0 17 34 3 7 Parent input is used to (e) improve instruction at this 61 28% 56% 5% 0% 11% school. I regularly communicate with parents about their 42% 47% (N=60)child's academic achievements. Parents support me when addressing an academic problem 31% 57% (N=61)with their child. Parents support me when addressing a behavior problem 25% (N=61)with their child. Parent input about student learning needs is respected 44% (N=61)and valued at this school. Parent input is used to improve instruction at this 28% 56% (N=61)school. 0% 20% 40% 60% 80% 100%

Strongly Disagree

Don't Know

Strongly Agree

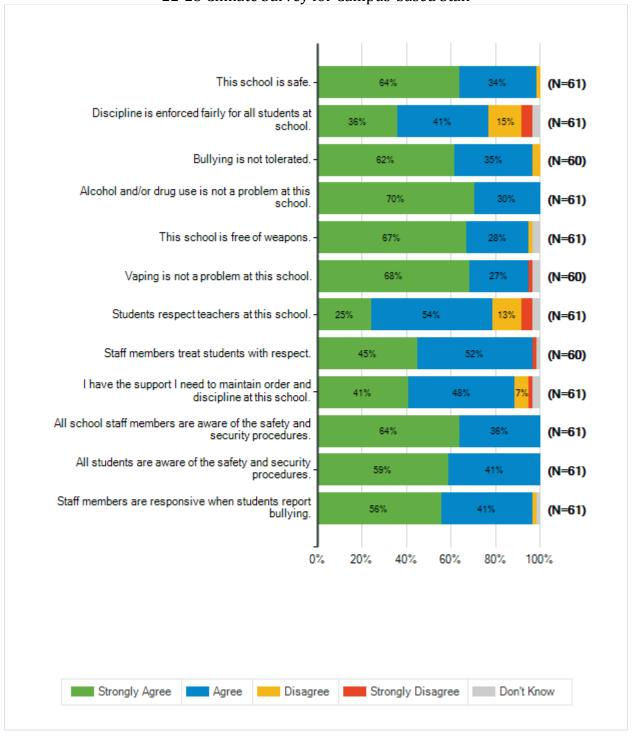
Agree

Disagree

How strongly do you agree or disagree with each of the following statements?

Below are statements related to safety and behavior. As you respond, please think about your experiences this school year.

this	s school year.						
		Strongly Agree	Agree	Disagree	Strongly Disagree	Don't Know	Total Responses
		39	21	1	0	0	
(a)	This school is safe.	64%	34%	2%	0%	0%	61
	Discipling is enforced fairly for	22	25	9	3	2	
(b)	Discipline is enforced fairly for all students at school.	36%	41%	15%	5%	3%	61
		37	21	2	0	0	
(c)	Bullying is not tolerated.	62%	35%	3%	0%	0%	60
	Alcohol and/or drug use is not	43	18	0	0	0	
(d)	Alcohol and/or drug use is not a problem at this school.	70%	30%	0%	0%	0%	61
	This school is free of	41	17	1	0	2	
(e)	weapons.	67%	28%	2%	0%	3%	61
	Vaping is not a problem at this school.	41	16	0	1	2	
(f)		68%	27%	0%	2%	3%	60
	Students respect teachers at	15	33	8	3	2	
(g)	this school.	25%	54%	13%	5%	3%	61
	Staff members treat students	27	31	0	1	1	
(h)	with respect.	45%	52%	0%	2%	2%	60
	I have the support I need to	25	29	4	1	2	
(i)	maintain order and discipline at this school.	41%	48%	7%	2%	3%	61
	All school staff members are	39	22	0	0	0	
(j)	aware of the safety and security procedures.	64%	36%	0%	0%	0%	61
41.	All students are aware of the	36	25	0	0	0	
(k)	safety and security procedures.	59%	41%	0%	0%	0%	61
	Staff members are	34	25	1	0	1	
(I)	responsive when students report bullying.	56%	41%	2%	0%	2%	61

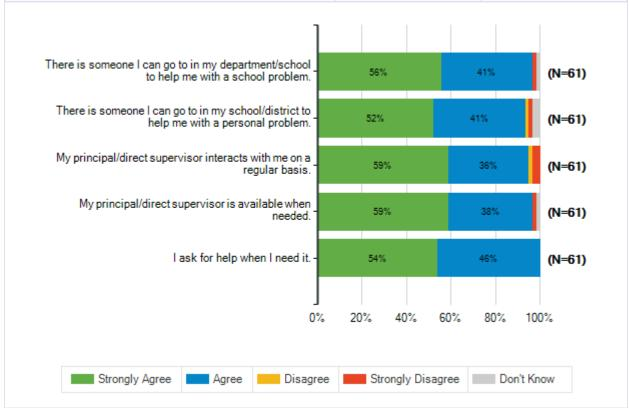


#### How strongly do you agree or disagree with each of the following statements? Below are statements about how your school operates. As you respond, please think about your experiences this school year. **Strongly** Strongly Total Agree Disagree **Don't Know** Disagree **Agree** Responses 33 0 26 0 1 (a) My instructional materials are in good condition. 60 55% 43% 0% 0% 2% 2 2 I have the materials I need — 32 24 (b) such as textbooks, computers 61 52% 2% 3% 3% and visual aids — to 39% effectively teach my classes. 35 21 3 0 1 (c) My school is kept clean. 60 2% 58% 35% 5% 0% This school is well-37 24 0 0 maintained, with working air (d) conditioning and heat, 61 39% 0% 0% 61% 0% adequate lighting, and wellkept grounds. My instructional materials are in good condition. -55% 43% (N=60)I have the materials I need - such as textbooks. computers and visual aids - to effectively teach my 39% 52% (N=61)My school is kept clean. -58% (N=60)This school is well-maintained, with working air conditioning and heat, adequate lighting, and -61% (N=61)well-kept grounds. 0% 20% 40% 60% 80% 100% Agree Strongly Agree Disagree Strongly Disagree Don't Know

#### How strongly do you agree or disagree with each of the following statements? Below are statements related to faculty relations and support. As you respond, please think about your experiences this school year. **Strongly** Strongly Total Agree Disagree **Don't Know** Disagree **Agree** Responses 38 23 0 0 0 Collaboration is encouraged (a) among teachers and staff at 61 62% 38% 0% 0% 0% this school. 2 I feel respected and 40 19 0 0 (b) supported by the principal 61 and other administrators at 66% 31% 3% 0% 0% this school. 2 32 27 0 0 I feel respected and (c) supported by other teachers 61 52% 0% 44% 3% 0% at this school. 39 19 1 0 (d) I enjoy working at this school. $\frac{}{64\%}$ 61 31% 3% 2% 0% Collaboration is encouraged among teachers and staff 62% 38% (N=61)at this school. I feel respected and supported by the principal and 66% 31% (N=61)other administrators at this school. I feel respected and supported by other teachers at 52% (N=61)this school. I enjoy working at this school. 64% (N=61)0% 20% 40% 60% 80% 100% Strongly Agree Agree Disagree Strongly Disagree Don't Know

## How strongly do you agree or disagree with each of the following statements? Below are additional statements about staff support. As you respond, please think about your experiences this school year. Strongly Agree Disagree Disagree Disagree Don't Know

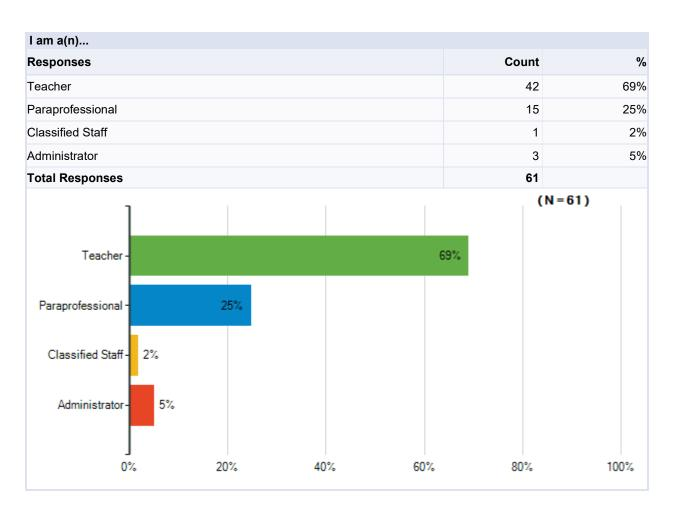
		Strongly Agree	Agree	Disagree	Strongly Disagree	Don't Know	Total Responses
	There is someone I can go to in my department/school to	34	25	0	1	1	
(a)		56%	41%	0%	2%	2%	61
	There is someone I can go to b) in my school/district to help me with a personal problem.	32	25	1	1	2	
(b)		52%	41%	2%	2%	3%	61
	My principal/direct supervisor	36	22	1	2	0	
(c)	c) interacts with me on a regular basis.	59%	36%	2%	3%	0%	61
	My principal/direct aupon/icor	36	23	0	1	1	
(d)	My principal/direct supervisor is available when needed.	59%	38%	0%	2%	2%	61
		33	28	0	0	0	
(e)	(e) I ask for help when I need it.	54%	46%	0%	0%	0%	61



#### How strongly do you agree or disagree with each of the following statements? Below are additional statements about the professional development you have received throughout your time with Lamar CISD. **Strongly** Strongly Total **Agree** Disagree **Don't Know** Disagree **Agree** Responses 20 39 2 0 0 LCISD offers quality (a) professional development 61 33% 64% 3% 0% 0% opportunities. I have been provided with professional development 22 35 3 1 0 (b) opportunities and/or training to meet the current 61 57% 5% 2% 0% 36% requirements and expectations of my job. 2 28 29 1 1 I feel prepared to meet the 61 needs of my students. 2% 46% 48% 2% 3% 2 28 30 0 I am provided resources to (d) meet the needs of my 61 46% 49% 2% 0% 3% students. LCISD offers quality professional development 33% 64% (N=61)opportunities. I have been provided with professional development opportunities and/or training to meet the current-36% 57% (N=61)requirements and expectations of my job. I feel prepared to meet the needs of my students. -46% 48% (N=61)I am provided resources to meet the needs of my 46% 49% (N=61)students. 0% 20% 40% 60% 80% 100% Strongly Agree Disagree Strongly Disagree Don't Know Agree

#### **Overall Perceptions of Equity** Thinking about Lamar CISD, how strongly do you agree or disagree with each of the following statements? Strongly Strongly **Total** Agree Disagree **Don't Know** Agree Disagree Responses 29 2 28 1 1 All students have equitable (a) access and opportunity to 61 3% 48% 46% 2% 2% succeed. 22 25 6 0 8 The district distributes (b) resources equitably to all 61 36% 41% 10% 0% 13% schools in the district. The district equitably 26 32 2 0 1 represents students and (c) families of diverse 61 43% 52% 3% 0% 2% backgrounds. 26 31 2 0 2 (d) The district treats students equitably. 61 43% 51% 3% 0% 3% 23 2 0 7 29 Curriculum materials are 61 culturally diverse. 38% 48% 3% 0% 11% All students have equitable access and opportunity to 48% 46% (N=61)succeed. The district distributes resources equitably to all 36% 13% (N=61)schools in the district. The district equitably represents students and 43% 52% (N=61)families of diverse backgrounds. The district treats students equitably. -43% 51% (N=61)Curriculum materials are culturally diverse. -38% 48% (N=61)0% 20% 40% 60% 80% 100% Strongly Agree Agree Disagree Strongly Disagree

#### **Culture and Climate** Thinking about your school, how strongly do you agree or disagree with each of the following statements? Strongly Strongly Total Agree Disagree **Don't Know** Agree Disagree Responses School leaders and staff at 46 13 0 0 1 (a) my student's school are welcoming to families of all 60 22% 77% 2% 0% 0% cultures. School leaders and staff at 0 0 46 14 1 my student's school are 61 welcoming to families of all 75% 23% 2% 0% 0% economic backgrounds. School leaders and staff at 45 15 1 0 0 my student's school are welcoming to families of all 61 74% 25% 2% 0% 0% races/ethnicities. School leaders and staff at 45 15 0 0 1 my student's school are welcoming to families of all 61 74% 25% 2% 0% 0% religions. School leaders and staff at 45 16 0 0 0 my student's school are (e) welcoming to families who 61 74% 26% 0% 0% 0% speak languages other than English. School leaders and staff at my student's school are 77% 22% (N=60)welcoming to families of all cultures. School leaders and staff at my student's school are 75% (N=61)welcoming to families of all economic backgrounds. School leaders and staff at my student's school are 74% (N=61)welcoming to families of all races/ethnicities. School leaders and staff at my student's school are 74% (N=61)welcoming to families of all religions. School leaders and staff at my student's school are welcoming to families who speak languages other than -74% 26% (N=61)English. 0% 20% 40% 60% 80% 100% Strongly Agree Agree Disagree Strongly Disagree Don't Know

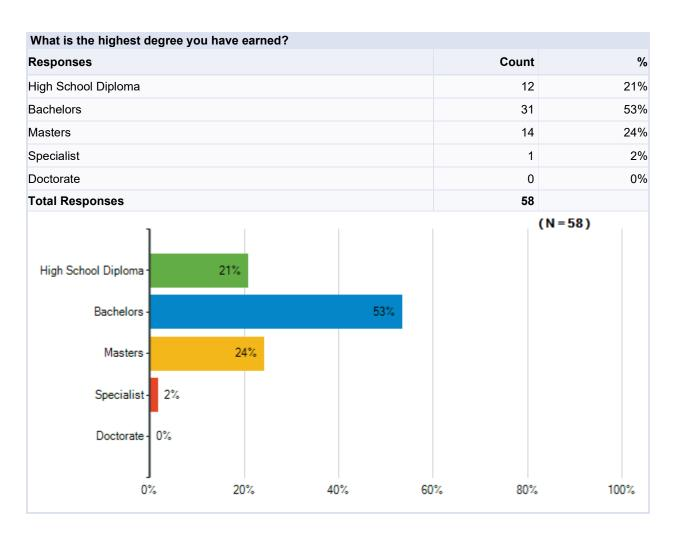


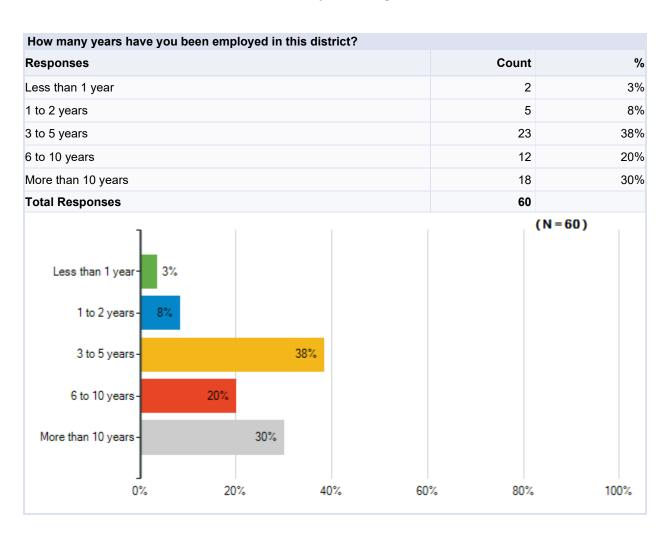
				Count	9,
indergarten				6	16%
rgarten				10	27%
: 1				11	30%
2				10	279
3				10	279
: 4				11	30%
: 5				12	329
÷ 6				0	0%
÷ 7				0	0%
÷ 8				0	0%
9				0	0%
÷ 10				0	0%
: 11				0	0%
: 12				0	0%
Unique Responses				37	•
Responses				70	
Grade 1 - Grade 2 - Grade 3 - Grade 4 - Grade 5 - Grade 6 - 0% Grade 7 - 0% Grade 8 - 0% Grade 9 - 0% Grade 10 - 0% Grade 11 - 0%	27% 30% 27% 27% 30% 32%	<b>%</b>			(N = 37)
Grade 9 - 0% Grade 10 - 0%	20%	40%	60%		80%

**Note:** Multiple answers per participant possible. Percentages added may exceed 100 since a participant may select more than one answer for this question.

Responses		Count	%
Language Arts		19	
Mathematics		17	
Science		16	
Social Studies		15	
Foreign Languages		0	
Art, Music, Other Performing Arts		2	5%
Special Education		5	13%
English Language Learners		4	10%
Physical Education		1	3%
Career/Vocational		0	0%
Not Applicable		1	3%
Other (Please specify)		3	8%
Total Unique Responses		40	
Total Responses		83	
Language Arts -  Mathematics -  Science -  Social Studies -  Foreign Languages - 0%  Art, Music, Other Performing Arts -  Special Education - 13%  English Language Learners - 10%  Physical Education - 3%  Career/Vocational - 0%  Not Applicable - 3%  Other (Please specify) - 8%	 48% 43% 40% 38%		(N = 40)

**Note:** Multiple answers per participant possible. Percentages added may exceed 100 since a participant may select more than one answer for this question.





Which of the following best descri	ibes your race/ethn	icity?			
Responses				Count	%
Asian	sian				
Native Hawaiian or Pacific Islander				0	0%
Black or African American				7	12%
Multi-Racial				4	7%
Hispanic or Latino				13	22%
White				34	57%
American Indian and Alaska Native				0	0%
Total Responses				60	
Asian - Native Hawaiian or Pacific Islander - Black or African American- Multi-Racial - Hispanic or Latino- White - American Indian and Alaska Native -	7% 22%		57%		
00	6 20%	40%			